

# **DVLINEAR36**

DIRECT VENT GAS FIREPLACE



This modern linear design is an economical solution for those who desire the ambiance of a fireplace while operating on a budget.

- 36" wide viewing area
- Mild heat output—up to 16,500 BTUs
- Ships standard with clean face front, black only
- Enhanced safety with the IntelliFire® ignition system
- Onyx black glass media

### **Accessories & Options**

- Remote Controls
- SMART-STAT-HTL, SMART-STAT-HNG, SMART-STAT-MAJ
- SMART-BATTHNG-B, SMARTBATTHTL-B
- Wired Wall Switch
- WSK-21-W
- Shelf Mantels available in 48", 59" or 72" lengths.
- Ozark Shelf
- Gifford Shelf
- Fillmore Shelf

#### • Heat Management

- PHTRIM-36LINEAR 36" Passive Heat
- PH-FRT-LINEAR Passive Heat kit for front or top discharge
- PH-SIDE-LINEAR Passive Heat kit for side discharge (includes 2 side registers)

### **Heat Management Solution**

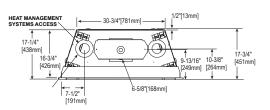
Optional Passive Heat™ kit allows you to enjoy the fire in comfort while at the same time control the heat

- Allows heat to disperse naturally (no fan) into the room, reducing surface temperatures. Choose side, front or open wall register.
- Key Benefit: ATV or heat sensitive materials may be placed just 12" above the fireplace opening without a mantel.

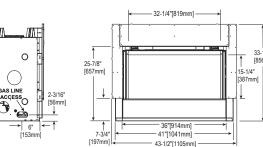
## **Specifications**

MODEL	FRONT WIDTH		BACK WIDTH		HEIGHT		DEPTH		GLASS SIZE	BTU/HR INPUT
	Unit	Framing	Unit	Framing	Unit	Framing	Unit	Framing		
DVLINEAR36	41" (1041)	42 " (1067)	30-3/4" (781)	42 " (1067)	33-11/16" (856)	32-3/4" (832)	17-3/4" (451)	17-3/4" (451)	32-1/4" x 15-1/4" (819 x 387)	16,500 (NG & LP)

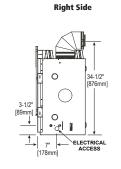




Left Side



Front View



Dimensions are in inches and millimeters. Product information provided is not complete and is subject to change without notice. Product installation must adhere strictly to instructions accompanying product. We recommend measuring individual units at installation. Assumes the use of 1/2" Sheetrock. NOTE: Combustible material should not be installed over the face. Make sure you do NOT cover the decorative door opening.

Refer to installation manual for detailed specifications on installing this product. Hearth & Home Technologies reserves the right to update units periodically. The flame and ember appearance may vary based on the type of fuel burned and the venting configuration used. Actual product appearance, including flame, may differ from product images.

# **Efficiency Rating**

RATING	DVLINEAR36			
EnerGuide (CSA P.4.1-15)	66.4%			

EnerGuide (CSA P.4.1-15) - Used in Canada and some U.S. states to measure annual fireplace efficiency.



**Limited Lifetime Warranty**<sup>1</sup> The strongest in the industry, Hearth & Home Technologies provides a limited lifetime warranty on gas-burning products of the most important aspects: firebox and heat exchanger.

1 For full warranty details see owner's/install manual

The information provided in this literature is for planning purposes only and subject to change. Please consult the installation manual for actual installation. Actual product appearance may differ from product images.

