

Artisan See-Through AVFLST48

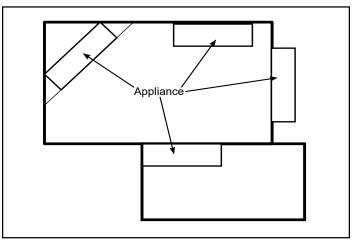
Additional information can be found online at www.monessenhearth.com

Specifications

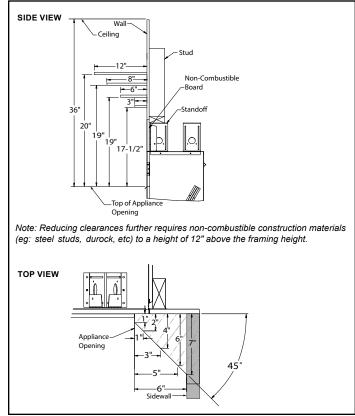
DETERMINE UNIT SIZE

See homowner's manual for information on determining the proper size unit for the space required.

APPLIANCE LOCATIONS



NON-COMBUSTIBLE MANTEL CLEARANCES

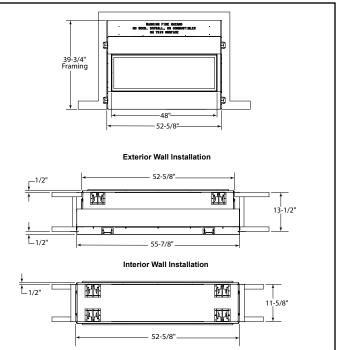


 ${\bf Back \ Wall \ Clearance}$ — The appliance may be placed against a combustible back wall.

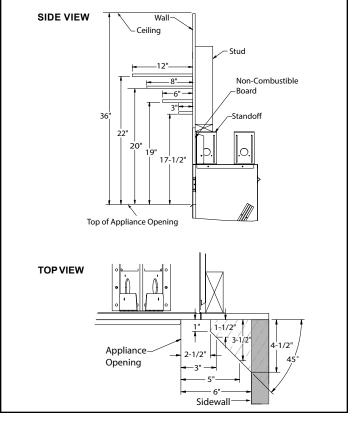
Floor Clearance — The fireplace may be installed directly on a combustible floor or a raised platform of an appropriate height. Do not place fireplace on carpeting, vinyl, tile or other soft floor coverings. It may, however, be placed on flat wood, plywood, particle board or other hard surfaces. Be sure fireplace rests on a solid continuous floor or platform with appropriate framing for support and so that no cold air can enter from under the firebox.




FRAMING DIMENSIONS



COMBUSTIBLE MANTEL CLEARANCES





Product information provided is not complete and is subject to change without notice. Product installation must adhere strictly to instructions accompanying product to avoid risk of fire and potential injury.